Features

Regulated Converter

- Universal input 85-305VAC
- 4W PCB mount package
- <75mW No load power consumption
- Ultra low profile, compact size
- -40°C to +85°C Operating temperature
- Continuous SCP, OCP, OVP
- IEC/EN/UL60950 & EN60335-1 certified, EN55032 Class A

RECOM AC/DC Converter

RAC04-GA

4 Watt Single Output EMC Class A

















Description

The RAC04-GA series are low cost AC/DC power supplies, ideal for PCB mounted, compact, board level industrial applications. They feature universal AC input voltage range, regulated and short-circuit -proof isolated DC outputs, low standby power consumption and -40°C to +85°C operating temperature range. The RAC04-GA have a built-in Class A / FCC Part 15 EMC filter, are certified to IEC/EN/UL60950-1 and EN60335 and are certified to IEC/EN/UL62368 and EN61558 safety standards and come with a three year warranty.

Selection Guide					
Part Number	Input Voltage Range [VAC]	Output Voltage [VDC]	Output Current [mA]	Efficiency typ ⁽¹⁾ [%]	Max. Capacitive Load ⁽²⁾ [μF]
RAC04-05SGA	85-305	5	800	72	1500
RAC04-09SGA	85-305	9	440	77	1000
RAC04-12SGA	85-305	12	330	78	500
RAC04-24SGA	85-305	24	170	80	150
On Request					
RAC04-3.3SGA	85-305	3.3	1210	70	2000
RAC04-15SGA	85-305	15	270	78	200

Notes:

Note1: Efficiency is tested at 230VAC and full load at +25°C ambient Note2: Max. Cap. Load is tested at nominal input and full resistive load

Model Numbering



Ordering Examples:

RAC04-12SGA 12Vout Single Output EMC Class A

YOU MAY ALSO LIKE

Please consider this alternatives:

RAC05E-K

UL60950-1 certified IEC/EN60950-1 certified UL62368-1 certified IEC/EN62368-1 certified EN61558-1 certified EN61558-2-16 certified EN60335-1 certified CB Report



Series

Specifications (measured @ Ta= 25°C, nom. Vin, full load and after warm-up unless otherwise stated)

Parameter	Condition			Min.	Тур.	Max.
Internal Input Filter			Pi-typ			
Input Voltage Range (3,4)	nom. Vin = 230VDC		85VAC 120VDC		305VAC 430VDC	
Input Current	115VAC 230VAC			85mA 55mA		
Inrush Current	cold start at 25°C	25°C 115VAC 230VAC				10A 20A
No load Power Consumption						75mW
Input Frequency Range	AC Input		45Hz		65Hz	
Minimum Load			0%			
Power Factor	115VAC 230VAC			0.55 0.42		
Start-up Time	115VAC, 230VAC			30ms	1s	
Hold-up time	115VAC 230VAC			5ms 40ms		
Internal Operating Frequency	100% load at nominal Vin			65kHz		
Output Ripple and Noise ⁽⁵⁾	20MHz DW	0°C to 85 °C	5Vout 9Vout 12Vout 24Vout			100mVp-p 120mVp-p 150mVp-p 240mVp-p
	20MHz BW	-30 °C to 0 °C	5Vout 9Vout 12Vout 24Vout			200mVp-p 250mVp-p 250mVp-p 300mVp-p

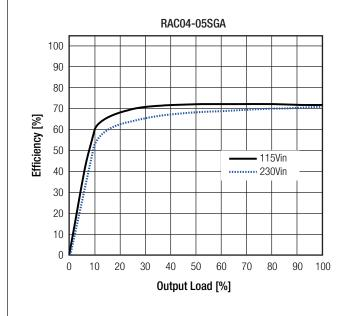
Notes:

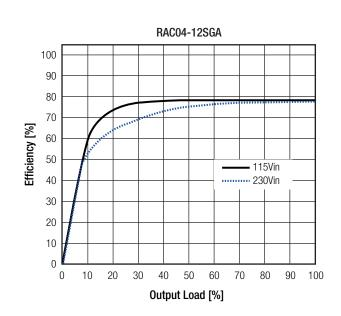
Note3: The products were submitted for safety files at AC-Input operation

Note4: Refer to "Line Derating"

Note5: Measurements are made with a 12" twisted pair-wire with a 0.1µF and 10µF parallel capacitor across output (low ESR)

Efficiency vs. Load



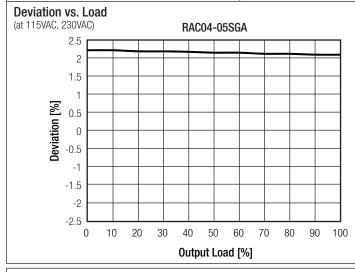


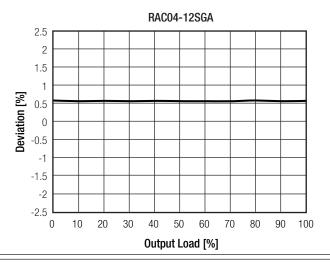


Series

Specifications (measured @ Ta= 25°C, nom. Vin, full load and after warm-up unless otherwise stated)

REGULATIONS Parameter Condition Value Output Accuracy ±2.5% max. Line Regulation low line to high line ±0.5% max. Load Regulation 10% to 100% load 0.5% max.





PROTECTIONS				
Parameter	Туре		Value	
Input Fuse ⁽⁶⁾	in	ternal	T1A slow blow type, 300\	
Short Circuit Protection (SCP)	belov	/ 100mΩ	long-term mode, auto recovery	
Over Voltage Protection (OVP)	5Vout 9Vout 12Vout 24Vout		5.3V - 6.8V 10.3V - 12.2V 12.6V - 16.2V 25.2V - 32.4V	hiccup mode, auto recovery
Over Voltage Category				OVCII
Over Current Protection (OCP)	5Vout 9Vout 12Vout 24Vout		0.91A - 2.2A 0.49A - 1.25A 0.37A - 0.95A 0.19A -0.45A	hiccup mode, auto recovery
Class of Equipment			<u>'</u>	Class II
Isolation Voltage (7)	I/P to O/P	rated for 1 minute		3kVAC/10mA
Isolation Resistance				10MΩ min.
Isolation Capacitance				800pF min. / 1200pF max.
Insulation Grade				reinforced
Leakage Current	277VAC, 50Hz			0.1mA max.

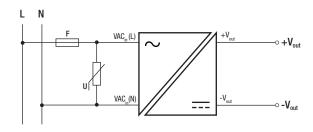
Notes:

Note6: Refer to local wiring regulations if input over-current protection is also required

Note7: For repeat Hi-Pot testing, reduce the time and/or the test voltage

 $Note 8: \quad \text{For operation} \geq \hspace{-0.05cm} 230 \text{VAC, an external MOV is recommended. The Varistor should comply with IEC61051-2. eg. EPCOS S14 series}$

Protection Circuit





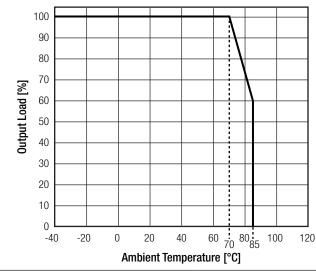
Series

Specifications (measured @ Ta= 25°C, nom. Vin, full load and after warm-up unless otherwise stated)

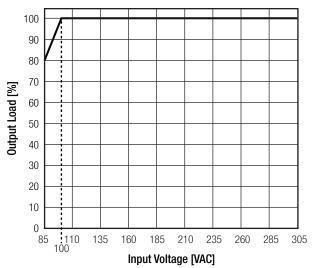
ENVIRONMENTAL				
Parameter	Condi	Condition		Value
Operating Temperature Range	@ natural convection 0.1 m/s	full le	oad	-40°C to +70°C
	@ natural convection 0.1m/s	refer to "Dera	ting Graph"	-40°C to +85°C
Maximum Case Temperature				+100°C
Temperature Coefficient				0.03%/K
Operating Altitude				3000m
Operating Humidity	non-cond	non-condensing		5% - 95% RH
Pollution Degree				PD2
Shock				20G/11ms pulse, 3 times at each x, y, z axes
Vibration				10-150Hz, 2G 10min./1cycle, period 60min.
Vibration				along x,y,z axes for 6 cycles
Design Lifetime	+25	+25°C		90 x 10 ³ hours
Design Cheunie	+50	+50°C		62 x 10 ³ hours
MTBF	according to MII -HDRK-2	17E G B	+25°C	>910 x 10 ³ hours
IVI I DF	according to Mile-HDBN-2	according to MIL-HDBK-217F, G.B.	+50°C	>198 x 10 ³ hours

Derating Graph

(@ Chamber and natural convection 0.1 m/s)







SAFETY AND CERTIFICATIONS **Certificate Type (Safety)** Report / File Number Standard UL60950-1, 2nd Edition, 2014 Information Technology Equipment, General Requirements for Safety CAN/CSA C22.2 No. 60950-1-07, 2nd Edition, 2014 E196683-A4-UL UL62368-1, 2nd Edition Audio/video, information and communication technology equipment. Safety requirements CAN/CSA C22.2 No 62368-1-14 Information Technology Equipment, General Requirements for Safety EN60950-1: 2006 + A2:2013 SA1703184S 001 IEC60950-1:2005, 2nd Edition + A2:2013 Information Technology Equipment, General Requirements for Safety (CB) Audio/video, information and communication technology equipment. Safety requirements EN62368-1: 2014 4787985921-Audio/video, information and communication technology equipment. Safety requirements (CB) 20171025-CB IEC62368-1:2014, 2nd Edition Household and similar electrical appliances – Safety – Part 1: General requirements EN60335-1:2012+A12:2017 211-600771-000 Household and similar electrical appliances - Safety - Part 1: General requirements (CB) IEC60335-1:2010, 5th Edition + A1:2013 Household and similar electrical appliances – Safety – Part 1: General requirements EN60335-1:2012+A11:2014 SA1703184L 01001 Measurement methods for electromagnetic fields of household appliances and similar EN62233:2008 apparatus with regard to human exposure



Series

EN61000-4-11: 2004, Criteria C

Specifications (measured @ Ta= 25°C, nom. Vin, full load and after warm-up unless otherwise stated)

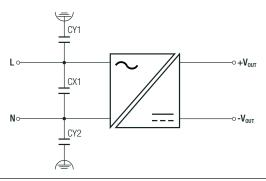
Certificate Type (Safety)	Report / File Number	Standard
Safety of power transformers, power supplies, reactors and similar products for supply voltages up to 1100 V	CA 1702104L 02001	EN61558-1: 2005 + A1:2009
Safety of power transformers, power supplies, reactors and similar products for supply voltages up to 1100 V Part 2: Particular requirements	SA 1703184L 02001 -	EN61558-2-16: 2009 + A1:2013
Safety of power transformers, power supplies, reactors and similar products for supply voltages up to 1100 V	011 000770 000	EN61558-1: 2005 + A1:2009
Safety of power transformers, power supplies, reactors and similar products for supply voltages up to 1100 V Part 2: Particular requirements	- 211-600770-000 -	EN61558-2-16: 2009 + A1:2013
Safety of power transformers, power supplies, reactors and similar products for supply voltages up to 1100 V (CB)	011 000770 000	IEC61558-1:2005, 2nd Edition + A1:2009
Safety of power transformers, power supplies, reactors and similar products for supply voltages up to 1100 V Part 2: Particular requirements (CB)	- 211-600770-000 -	IEC61558-2-16:2009, 1st Edition + A1:2013
EAC	RU-AT.03.67361	TP TC 004/020, 2011
RoHS 2+		RoHS 2011/65/EU + AM2015/863
EMC Compliance	Condition	Standard / Criterion
Electromagnetic compatibility of multimedia equipment – Emission Requirements (9)		EN55032: 2015, Class A
Information technology equipment - Immunity characteristics - Limits and methods of measurement	EA1703184E 01001	EN55024:2010 + A1:2015
Limitations on the amount of electromagnetic interference allowed from digital and electronic devices	EA1703184F 01001	47 CFR FCC Part 15 Subpart B: 2016
ESD Electrostatic discharge immunity test	Air ±8kV, Contact ±4kV	EN61000-4-2: 2009, Criteria A
ESD Electrostatic discharge immunity test Radiated, radio-frequency, electromagnetic field immunity test	Air ±8kV, Contact ±4kV	EN61000-4-2: 2009, Criteria A EN61000-4-3: 2006 + A2, 2010, Criteria A
· ·	<u> </u>	
Radiated, radio-frequency, electromagnetic field immunity test	3V/m	EN61000-4-3: 2006 + A2, 2010, Criteria A
Radiated, radio-frequency, electromagnetic field immunity test Fast Transient and Burst Immunity	3V/m AC Port ±1kV	EN61000-4-3: 2006 + A2, 2010, Criteria A EN61000-4-4: 2012, Criteria A

Notes:

Note9: If output is connected to GND, please contact RECOM tech support for advice

Interruptions >95%

EMC Filtering according to EN55014-1 / EN55032 Class B Compliance



CY1, CY2	CX1
1nF, 2kV	100nF, 2kV

DIMENSION AND PHYSICAL CHARACTERISTICS

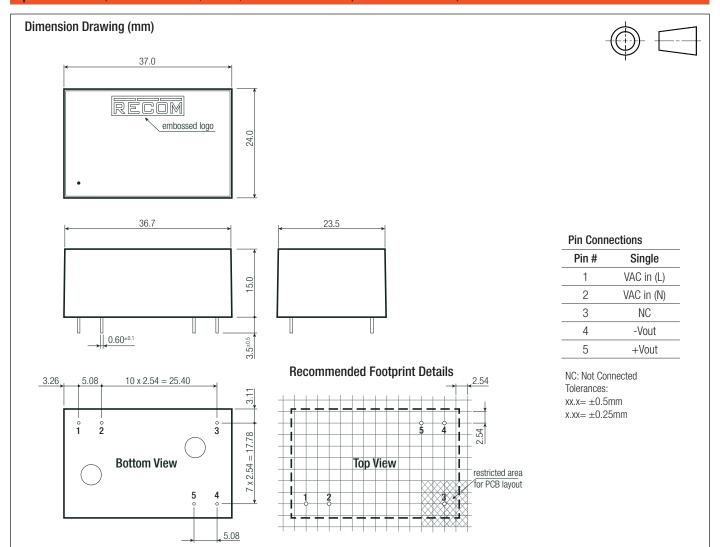
Parameter	Туре	Value
Material	case	black plastic, (UL94V-0)
Material	PCB	FR4, (UL94V-0)
Dimension (LxWxH)		37.0 x 24.0 x 15.0mm
Weight		20g typ.

continued on next page



Series

Specifications (measured @ Ta= 25°C, nom. Vin, full load and after warm-up unless otherwise stated)



PACKAGING INFORMATION		
Parameter	Туре	Value
Packaging Dimension (LxWxH)	tube	505.0 x 39.7 x 23.2mm
Packaging Quantity		20pcs
Storage Temperature Range		-40°C to +100°C
Storage Humidity	non-condensing	5% -95% RH max.

The product information and specifications may be subject to changes even without prior written notice. The product has been designed for various applications; its suitability lies in the responsibility of each customer. The products are not authorized for use in safety-critical applications without RECOM's explicit written consent. A safety-critical application where a failure may reasonably be expected to endanger or cause loss of life, inflict bodily harm or damage property. The applicant shall indemnify and hold harmless RECOM, its affiliated companies and its representatives against any damage claims in connection with the unauthorized use of RECOM products in such safety-critical applications.