Features

Regulated Converter

- Universal input 85-305VAC
- 3W PCB mount package
- <75mW No load power consumption
- Ultra low profile, compact size
- -40°C to +85°C operating temperature
- Continuous SCP, OCP, OVP
- EN60335, IEC/EN/UL60950 CE certified

Description

The RACO3-GA series are low cost AC/DC power supplies, ideal for PCB mounted, compact, board level industrial applications. They feature universal AC input voltage range, regulated and short-circuit -proof isolated DC outputs, low standby power consumption and -40°C to +85°C operating temperature range. The RAC03-GA have a built-in Class A / FCC Part 15 EMC filter, are certified to IEC/EN/UL60950-1 and EN60335 and are certified to IEC/EN/UL62368 and EN61558 safety standards and come with a three year warranty.

RECOM	
AC/DC Converter	

RAC03-GA

3 Watt **Single Output EMC Class A**

















Selection Guide					
Part Number	Input Voltage Range [VAC]	Output Voltage [VDC]	Output Current [mA]	Efficiency typ ⁽¹⁾ [%]	Max. Capacitive Load ⁽²⁾ [μF]
RAC03-3.3SGA	85-305	3.3	910	70	2000
RAC03-05SGA	85-305	5	600	72	1500
RAC03-12SGA	85-305	12	250	78	500
RAC03-15SGA	85-305	15	200	78	200
RAC03-24SGA	85-305	24	130	80	150
On Request					
RAC03-09SGA	85-305	9	330	77	1000

Notes:

Note1: Efficiency is tested at 230VAC and full load at +25°C ambient Note2: Max. Cap. Load is tested at nominal input and full resisitive load

Model Numbering

SGA nom. Output Power -EMC Class A Single nom. Output Voltage -

Ordering Examples:

RAC03-12SGA 12Vout EMC Class A Single Output

PREFERRED ALTERNATIVES Please consider this alternatives:

RAC03E-K/277

UL60950-1 certified IEC/EN60950-1 certified UL62368-1 certified IEC/EN62368-1 certified EN61558-1 certified EN61558-2-16 certified EN60335-1 certified **CB** Report



Series

Specifications (measured @ Ta= 25°C, nom. Vin, full load and after warm-up unless otherwise stated)

BASIC CHARACTERISTICS						
Parameter		Condition			Тур.	Max.
Internal Input Filter						Pi-type
Input Voltage Range (3,4)	nom.	nom. Vin = 230VDC		85VAC 120VDC		305VAC 430VDC
Input Current		115VAC 230VAC			70mA 45mA	
Inrush Current	cold start at 25°C	115VAC				10A 20A
No load Power Consumption		1				75mW
Input Frequency Range		AC Input		45Hz		65Hz
Minimum Load				0%		
Power Factor		115VAC 230VAC			0.53 0.41	
Start-up Time	115	115VAC, 230VAC			30ms	1s
Hold-up time		115VAC 230VAC			5ms 40ms	
Internal Operating Frequency	100% ld	100% load at nominal Vin			65kHz	
Outside Director and Marine (6)	OOMILE DW	0°C to 85 °C	3.3Vout 5Vout 12Vout 15Vout 24Vout			100mVp-p 100mVp-p 150mVp-p 200mVp-p 240mVp-p
Output Ripple and Noise (5)	20MHz BW	-30 °C to 0 °C	3.3Vout 5Vout 12Vout 15Vout 24Vout			200mVp-p 200mVp-p 250mVp-p 300mVp-p 300mVp-p

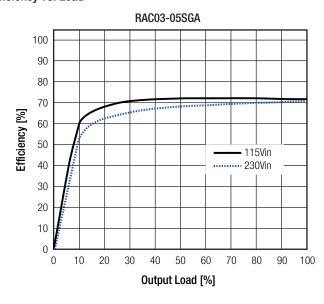
Notes:

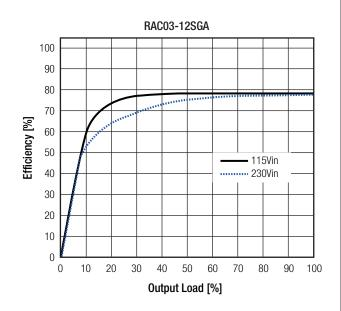
Note3: The products were submitted for safety files at AC-Input operation

Note4: Refer to "Line Derating"

Note5: Measurements are made with a 12" twisted pair-wire with a 0.1µF and 10µF parallel capacitor across output (low ESR)

Efficiency vs. Load



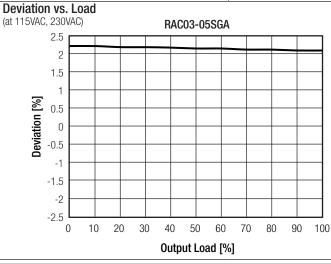


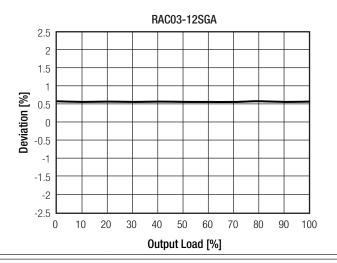


Series

Specifications (measured @ Ta= 25°C, nom. Vin, full load and after warm-up unless otherwise stated)

REGULATIONS Parameter Condition Value Output Accuracy ±2.5% max. Line Regulation low line to high line ±0.5% max. Load Regulation 10% to 100% load 0.5% max.





PROTECTIONS				
Parameter	1	Туре		Value
Input Fuse (6)	in	ternal		T1A, 300V
Short Circuit Protection (SCP)	below	<i>ι</i> 100mΩ		long-term mode, auto recovery
	3.	3Vout	3.8V - 4.9V	
	5	Vout	5.3V - 6.8V	
Over Voltage Protection (OVP)	1:	2Vout	12.6V - 16.2V	hiccup mode, auto recovery
	1:	5Vout	15.75V - 20.3V	
	24	4Vout	25.2V - 32.4V	
Over Voltage Category				OVCII
	3.	3Vout	1.41A -3.0A	
	5	5Vout		
Over Current Protection (OCP)	1:	12Vout		hiccup mode, auto recovery
	15	15Vout		
	24	24Vout		
Class of Equipment				Class II
Isolation Voltage (7)	I/P to O/P	I/P to O/P rated for 1 minute		3kVAC/10mA
Isolation Resistance				10MΩ min.
Insulation Grade				reinforced
Leakage Current	277V	277VAC, 50Hz		0.1mA max.

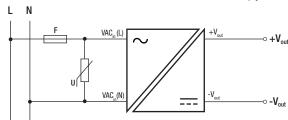
Notes:

Note6: Refer to local wiring regulations if input over-current protection is also required

Note7: For repeat Hi-Pot testing, reduce the time and/or the test voltage

Note8: For operation ≥230VAC, an external MOV is recommended. The Varistor should comply with IEC61051-2. eg. EPCOS S14 series

Protection Circuit





Series

EN62233:2008

Specifications (measured @ Ta= 25°C, nom. Vin, full load and after warm-up unless otherwise stated)

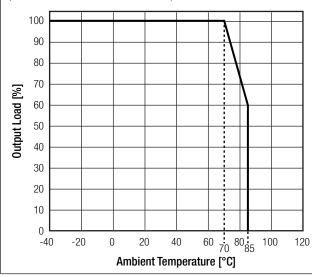
ENVIRONMENTAL				
Parameter	Condition			Value
Operating Tomperature Penge	@ natural convection 0.1m/s		full load	-40°C to +70°C
Operating Temperature Range	@ Hatural convection 0.1111/5	refer to	"Derating Graph"	-40°C to +85°C
Maximum Case Temperature				+100°C
Temperature Coefficient				0.03%/K
Operating Altitude				3000m
Operating Humidity	non-conde	non-condensing		
Pollution Degree				PD2
Shock				20G/11ms pulse, 3 times at each x, y, z axes
Vibration				10-150Hz, 2G 10min./1cycle, period 60min.
Vibration				along x,y,z axes for 6 cycles
Design Lifetime	+25°C		105 x 10 ³ hours	
Design Lifetime	+50°C		70 x 10 ³ hours	
MTBF	according to MIL-HDBK-217F, (2 B	+25°C	>1040 x 10 ³ hours
	according to MIL-HDBK-2171, (J.D.	+50°C	>208 x 10 ³ hours

Derating Graph

(@ Chamber and natural convection 0.1 m/s)

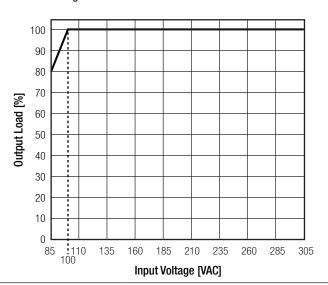
SAFETY AND CERTIFICATIONS

apparatus with regard to human exposure



Measurement methods for electromagnetic fields of household appliances and similar





Certificate Type (Safety) Report / File Number Standard UL60950-1, 2nd Edition, 2014 Information Technology Equipment, General Requirements for Safety CAN/CSA C22.2 No. 60950-1-07, 2nd Edition, 2014 E196683-A4-UL UL62368-1, 2nd Edition Audio/video, information and communication technology equipment. Safety requirements CAN/CSA C22.2 No 62368-1-14 Information Technology Equipment, General Requirements for Safety EN60950-1: 2006 + A2:2013 SA1703184S 001 Information Technology Equipment, General Requirements for Safety (CB) IEC60950-1:2005, 2nd Edition + A2:2013 Audio/video, information and communication technology equipment. Safety requirements EN62368-1: 2014 4787985921-Audio/video, information and communication technology equipment. Safety requirements (CB) 20171025-CB IEC62368-1:2014, 2nd Edition Household and similar electrical appliances – Safety – Part 1: General requirements EN60335-1:2012+A12:2017 211-600771-000 Household and similar electrical appliances - Safety - Part 1: General requirements (CB) IEC60335-1:2010, 5th Edition + A1:2013 Household and similar electrical appliances – Safety – Part 1: General requirements EN60335-1:2012+A11:2014

continued on next page

SA1703184L 01001



Series

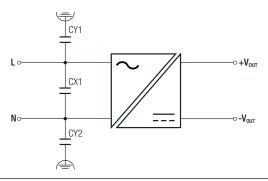
Specifications (measured @ Ta= 25°C, nom. Vin, full load and after warm-up unless otherwise stated)

Certificate Type (Safety)	Report / File Number	Standard
Safety of power transformers, power supplies, reactors and similar products for supply voltages up to 1100 V	SA 1703184L 02001 -	EN61558-1: 2005 + A1:2009
Safety of power transformers, power supplies, reactors and similar products for supply voltages up to 1100 V Part 2: Particular requirements	3A 1703164L 02001	EN61558-2-16: 2009 + A1:2013
Safety of power transformers, power supplies, reactors and similar products for supply voltages up to 1100 V	011 000770 000	EN61558-1: 2005 + A1:2009
Safety of power transformers, power supplies, reactors and similar products for supply voltages up to 1100 V Part 2: Particular requirements	- 211-600770-000	EN61558-2-16: 2009 + A1:2013
Safety of power transformers, power supplies, reactors and similar products for supply voltages up to 1100 V (CB)	- 211-600770-000 -	IEC61558-1:2005, 2nd Edition + A1:2009
Safety of power transformers, power supplies, reactors and similar products for supply voltages up to 1100 V Part 2: Particular requirements (CB)	211-000770-000	IEC61558-2-16:2009, 1st Edition + A1:2013
EAC	RU-AT.03.67361	TP TC 004/020, 2011
RoHS2		RoHS 2011/65/EU + AM2015/863
EMC Compliance	Condition	Standard / Criterion
EMC Compliance Electromagnetic compatibility of multimedia equipment – Emission Requirements ⁽⁹⁾	Condition	Standard / Criterion EN55032: 2015, Class A
·	Condition EA1703184E 01001	
Electromagnetic compatibility of multimedia equipment – Emission Requirements (9) Information technology equipment - Immunity characteristics - Limits and methods		EN55032: 2015, Class A
Electromagnetic compatibility of multimedia equipment – Emission Requirements ⁽⁹⁾ Information technology equipment - Immunity characteristics - Limits and methods of measurement Limitations on the amount of electromagnetic interference allowed from digital and	EA1703184E 01001	EN55032: 2015, Class A EN55024:2010 + A1:2015
Electromagnetic compatibility of multimedia equipment – Emission Requirements (9) Information technology equipment - Immunity characteristics - Limits and methods of measurement Limitations on the amount of electromagnetic interference allowed from digital and electronic devices	EA1703184E 01001 EA1703184F 01001	EN55032: 2015, Class A EN55024:2010 + A1:2015 47 CFR FCC Part 15 Subpart B: 2016
Electromagnetic compatibility of multimedia equipment – Emission Requirements (9) Information technology equipment - Immunity characteristics - Limits and methods of measurement Limitations on the amount of electromagnetic interference allowed from digital and electronic devices ESD Electrostatic discharge immunity test	EA1703184E 01001 EA1703184F 01001 Air ±8kV, Contact ±4kV	EN55032: 2015, Class A EN55024:2010 + A1:2015 47 CFR FCC Part 15 Subpart B: 2016 EN61000-4-2: 2009, Criteria A
Electromagnetic compatibility of multimedia equipment – Emission Requirements (9) Information technology equipment - Immunity characteristics - Limits and methods of measurement Limitations on the amount of electromagnetic interference allowed from digital and electronic devices ESD Electrostatic discharge immunity test Radiated, radio-frequency, electromagnetic field immunity test	EA1703184E 01001 EA1703184F 01001 Air ±8kV, Contact ±4kV 3V/m	EN55032: 2015, Class A EN55024:2010 + A1:2015 47 CFR FCC Part 15 Subpart B: 2016 EN61000-4-2: 2009, Criteria A EN61000-4-3: 2006 + A2, 2010, Criteria A
Electromagnetic compatibility of multimedia equipment – Emission Requirements (9) Information technology equipment - Immunity characteristics - Limits and methods of measurement Limitations on the amount of electromagnetic interference allowed from digital and electronic devices ESD Electrostatic discharge immunity test Radiated, radio-frequency, electromagnetic field immunity test Fast Transient and Burst Immunity	EA1703184E 01001 EA1703184F 01001 Air ±8kV, Contact ±4kV 3V/m AC Port ±1kV	EN55032: 2015, Class A EN55024:2010 + A1:2015 47 CFR FCC Part 15 Subpart B: 2016 EN61000-4-2: 2009, Criteria A EN61000-4-3: 2006 + A2, 2010, Criteria A EN61000-4-4: 2012, Criteria A
Electromagnetic compatibility of multimedia equipment – Emission Requirements (9) Information technology equipment - Immunity characteristics - Limits and methods of measurement Limitations on the amount of electromagnetic interference allowed from digital and electronic devices ESD Electrostatic discharge immunity test Radiated, radio-frequency, electromagnetic field immunity test Fast Transient and Burst Immunity Surge Immunity Immunity to conducted disturbances, induced by radio-frequency fields	EA1703184E 01001 EA1703184F 01001 Air ±8kV, Contact ±4kV 3V/m AC Port ±1kV AC Port L-N ±1kV AC Power Port 3V Voltage Dips >95%	EN55032: 2015, Class A EN55024:2010 + A1:2015 47 CFR FCC Part 15 Subpart B: 2016 EN61000-4-2: 2009, Criteria A EN61000-4-3: 2006 + A2, 2010, Criteria A EN61000-4-4: 2012, Criteria A EN61000-4-5: 2014, Criteria A EN61000-4-6: 2014, Criteria A EN61000-4-11: 2004, Criteria A
Electromagnetic compatibility of multimedia equipment – Emission Requirements (9) Information technology equipment - Immunity characteristics - Limits and methods of measurement Limitations on the amount of electromagnetic interference allowed from digital and electronic devices ESD Electrostatic discharge immunity test Radiated, radio-frequency, electromagnetic field immunity test Fast Transient and Burst Immunity Surge Immunity	EA1703184E 01001 EA1703184F 01001 Air ±8kV, Contact ±4kV 3V/m AC Port ±1kV AC Port L-N ±1kV AC Power Port 3V	EN55032: 2015, Class A EN55024:2010 + A1:2015 47 CFR FCC Part 15 Subpart B: 2016 EN61000-4-2: 2009, Criteria A EN61000-4-3: 2006 + A2, 2010, Criteria A EN61000-4-4: 2012, Criteria A EN61000-4-5: 2014, Criteria B EN61000-4-6: 2014, Criteria A

Notes:

Note9: If output is connected to GND, please contact RECOM tech support for advice

EMC Filtering according to EN55014-1 / EN55032 Class B Compliance



CY1, CY2	CX1
1nF, 2kV	100nF, 2kV

DIMENSION AND PHYSICAL CHARACTERISTICS

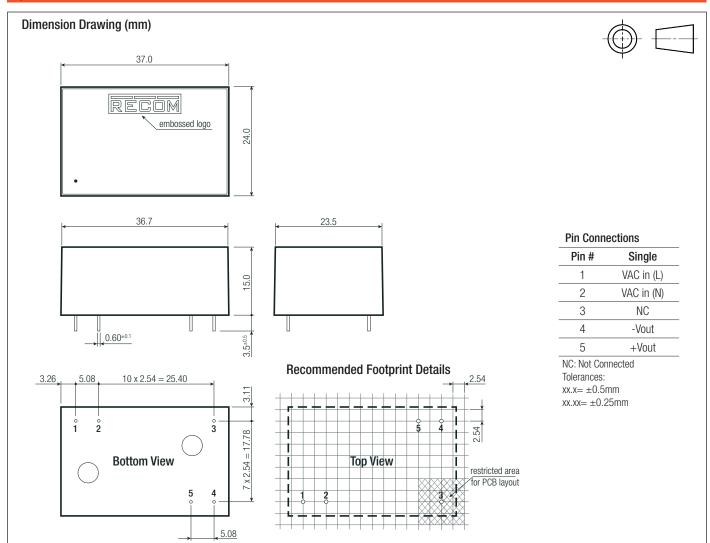
Parameter	Туре	Value
Material	case	black plastic, (UL94 V-0)
Material	PCB	FR4, (UL94 V-0)
Dimension (LxWxH)		37.0 x 24.0 x 15.0mm
Weight		20g typ.
	·	

continued on next page



Series

Specifications (measured @ Ta= 25°C, nom. Vin, full load and after warm-up unless otherwise stated)



PACKAGING INFORMATION		
Parameter	Туре	Value
Packaging Dimension (LxWxH)	tube	505.0 x 39.7 x 23.2mm
Packaging Quantity		20pcs
Storage Temperature Range		-40°C to +100°C
Storage Humidity	non-condensing	5% -95% RH max.

The product information and specifications may be subject to changes even without prior written notice. The product has been designed for various applications; its suitability lies in the responsibility of each customer. The products are not authorized for use in safety-critical applications without RECOM's explicit written consent. A safety-critical application where a failure may reasonably be expected to endanger or cause loss of life, inflict bodily harm or damage property. The applicant shall indemnify and hold harmless RECOM, its affiliated companies and its representatives against any damage claims in connection with the unauthorized use of RECOM products in such safety-critical applications.