Features

- Boost converter
- Efficiency 93% , >80% with 10% load
- Input range down to 0.65V

Continuous short circuit protection

Switching Regulator

- 7µA input current in standby
 -40°C to +100°C operation
- IEC/EN62368-1 certified, CB report

Description

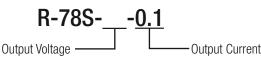
The R-78S is a DC/DC boost converter designed to run from single cell batteries. The input voltage range of 0.65V-3.3V means that alkaline, NiCd, NiMH, zinc-carbon or lithium chemistry cells can be used to generate a stable 1.8V, 3.3V or 3.6V output to power microprocessors, WLAN/Bluetooth modules and IoT systems. The very high efficiency and low standby consumption can be used to extend battery lifetimes until the "last gasp" to get the maximum available energy out of the cell. The wide operating temperature of -40°C to +100°C, short circuit protection, OTP, Class A EMC and 3-year warranty round off this high performance converter.

Selection Guide						
Part Number	Input Voltage Range ⁽³⁾ [VDC]	Output Voltage [VDC]	Output Current [mA]	Efficie @ min Vin [%]	ency ⁽¹⁾ @ typ. Vin [%]	Max. Capacitive Load ⁽²⁾ [µF]
R-78S1.8-0.1	0.65-1.3	1.8	100	92	93	470
R-78S3.3-0.1	0.65-3.15	3.3	100	92	93	470
R-78S3.6-0.1	0.65-3.3	3.6	100	92	93	470

Notes:

Note1: Efficiency is tested at nom. input voltage and full load. (refer to Basic characterisitc below) Note2: Max. Cap Load is tested by nominal input and full resistive load Note3: For more information. please refer to "Line Derating" on page I-2

Model Numbering



Specifications (measured @ Ta= 25°C,1.5Vin, full load and after warm-up unless otherwise stated)						
BASIC CHARACTERISTICS						
Parameter	Condition		Min.	Тур.	Max.	
	R-78S1.8-0.1		1.2VDC		1.2VDC	1.3VDC
Input Voltage	R-78S3.3-0.1	nom. Vin=	1.5VDC	0.65VDC	1.5VDC	3.15VDC
	R-78S3.6-0.1		1.5VDC		1.5VDC	3.3VDC
Under Voltage Lockout	DC-E	DC OFF			0.4VDC	
Overload Capability (4)	peak duty	peak duty cycle 10%				150%, 10s
	Vout=1.8VDC				100µA	
Quiescent Current	Vout=3.3VDC				160µA	
	Vout=3.6VDC				180µA	
Ctart up time	Vout=1.8VDC, use E-cap 330µF				4ms	
Start-up time	Vout=3.3VDC and 3.6VDC				2ms	
Rise time	Vout=1.8VDC, use E-cap 330µF				3.5ms	
	Vout=3.3VDC and 3.6VDC				800µs	
Internal Operating Frequency				1200kHz		
Notes:						

REF DESIGN available Available

www.recom-power.com/eval-ref-boards

Note4: For more information, please refer to "Overload Capability Graph" on page I-2 continued on next page



R-78S







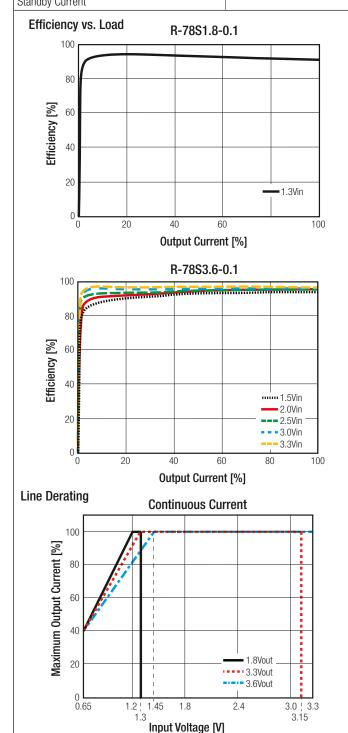
IEC/EN62368-1 certified CB report, EAC EN55032 compliant

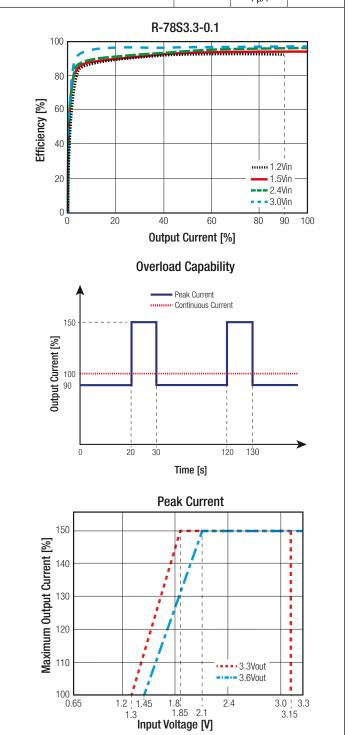
RECOM DC/DC Converter

R-78S Series



Parameter	Condition	Min.	Тур.	Max.
Minimum Load			0%	
	Vout= 1.8VDC		500mV	
Dropout Voltage	Vout= 3.3VDC		150mV	
	Vout= 3.6VDC		300mV	
Output Ripple and Noise	20MHz BW, 10%-100% load			100mVp-p
	DC-DC ON		Open or 0.7V	\leq VCTRL $<$ Vin
ON/OFF CTRL	DC-DC OFF	Sł	nort to GND or	VCTRL<0.1V
Input Current of CTRL pin			5μΑ	
Standby Current			7µA	





RECOM DC/DC Converter

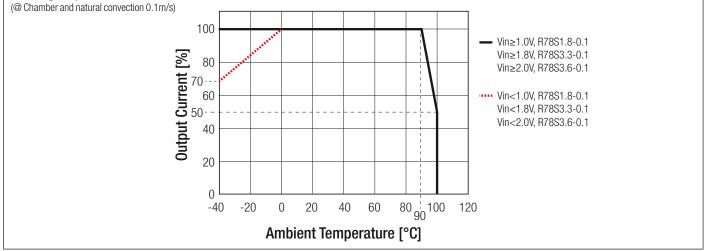
R-78S Series

Specifications (measured @ Ta= 25°C, 1.5Vin, full load and after warm-up unless otherwise stated)

REGULATIONS				
Parameter	Condition	Value		
Output Accuracy		±3.0% typ.		
Line Regulation	low line to high line, full load	±0.3% typ.		
Load Regulation	10% to 100% load	±1.0% typ.		

PROTECTIONS				
Parameter	Con	dition	Value	
Short Circuit Protection (SCP)	below 100mΩ		continuous, auto recovery	
Over Temperature Protection (OTP)	internal IC	≥ 150°C ≤ 130°C	shutdown restart after cooling down	

ENVIRONMENTAL			
Parameter	Condition		Value
Operating Temperature Range	with derating (see grap	bh)	-40°C to +100°C
Maximum Case Temperature			+105°C
Temperature Coefficient			0.015%/°C
Operating Altitude			5000m
Operating Humidity	non-condensing		5% to 95% RH
Pollution Degree			PD2
MTBF	according to MIL-HDBK-217F, G.B.	+25°C +90°C	89365 x 10 ³ hours 6963 x 10 ³ hours
Vibration			10-55Hz, 2G, 30min along X, Y and Z axis
Derating Graph (@ Chamber and natural convection 0.1m/s)			



SAFETY AND CERTIFICATIONS				
Certificate Type (Safety)	Report / File Number	Standard		
Audio/video, information and communication technology equipment Safety requirements (CB Scheme)	WD-SE-R-170351-00	IEC62368-1, 2nd Edition, 2014 EN62368-1, 2014		
EAC	RU-AT.49.09571	TP TC 004/2011		
RoHs2+		RoHS 2011/65/EU + AM2015/863		

continued on next page

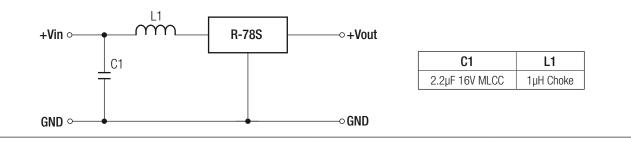
RECO **DC/DC** Converter

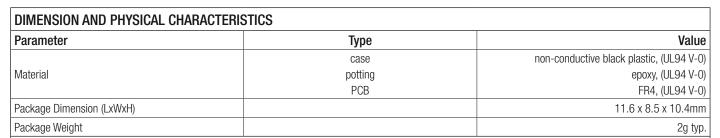
R-78S Series

Specifications (measured @ Ta= 25°C, 1.5Vin, full load and after warm-up unless otherwise stated)

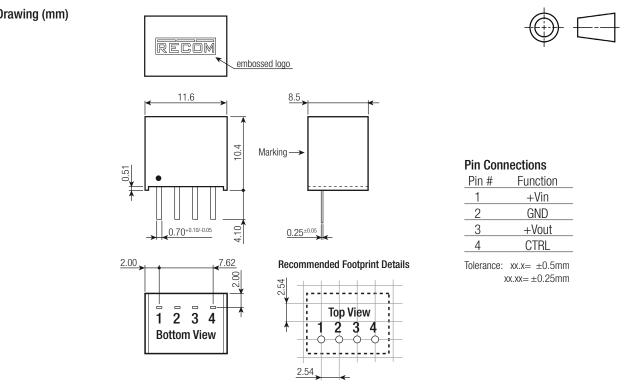
EMC Compliance	Condition	Standard / Criterion
Electromagnetic compatibility of multimedia equipment -	without external components	EN55032:2010, Class A
Emission requirements	with external components	EN55032:2010, Class B
Information Technology Equipment - Immunity Characteristics - Limits and Methods of Measurement		EN55024, 2010
ESD Electrostatic Discharge Immunity Test	Air ±8kV and Contact ±4kV	IEC61000-4-2:2008, Criteria A
Radiated, Radio-Frequency, Electromagnetic Field Immunity Test	3V/m	IEC61000-4-3:2006, Criteria A
Fast Transient and Burst Immunity	±0.5kV	IEC61000-4-4:2012, Criteria A
Surge Immunity	±0.5kV	IEC61000-4-5:2005, Criteria A
Immunity to Conducted Disturbances, Induced by Radio-Frequency Fields	3V r.m.s.	IEC61000-4-6:2013, Criteria A
Power Magnetic Field Immunity	50Hz, 1A/m	IEC61000-4-8:2009, Criteria A

EMC Filtering Suggestions according to EN55022 Class B





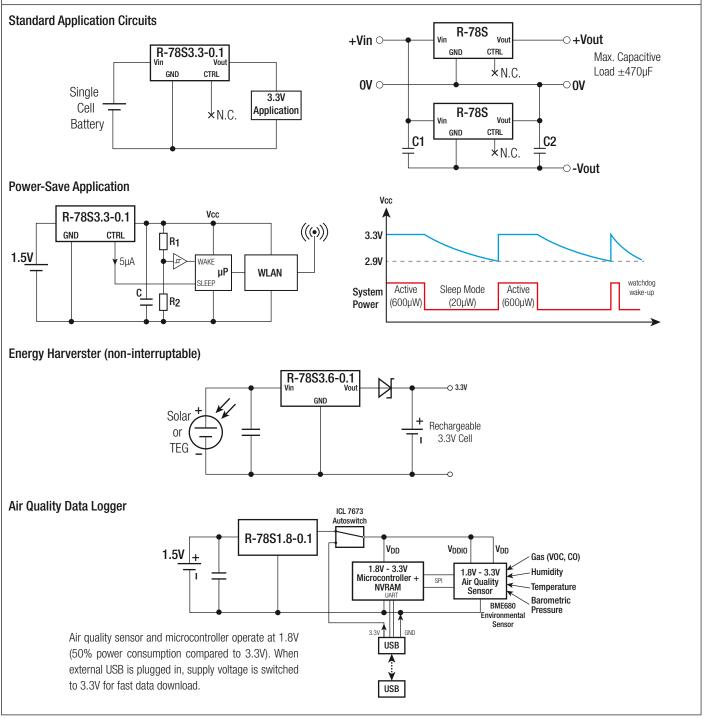




R-78S Series

Specifications (measured @ Ta= 25°C, 1.5Vin, full load and after warm-up unless otherwise stated)

INSTALLATION AND APPLICATION



PACKAGING INFORMATION				
Parameter	Туре	Value		
Packaging Dimension (LxWxH)	tube	520.0 x 11.2 x 18.2mm		
Packaging Quantity		42pcs		
Storage Temperature Range		-55°C to +125°C		
Storage Humidity	non-condensing	5% to 95% RH		

The product information and specifications may be subject to changes even without prior written notice. The product has been designed for various applications; its suitability lies in the responsibility of each customer. The products are not authorized for use in safety-critical applications without RECOM's explicit written consent. A safety-critical application is an application where a failure may reasonably be expected to endanger or cause loss of life, inflict bodily harm or damage property. The applicant shall indemnify and hold harmless RECOM, its affiliated companies and its representatives against any damage claims in connection with the unauthorized use of RECOM products in such safety-critical applications.